THE WILL TO DO MORE LEADS TO

Amazing Things

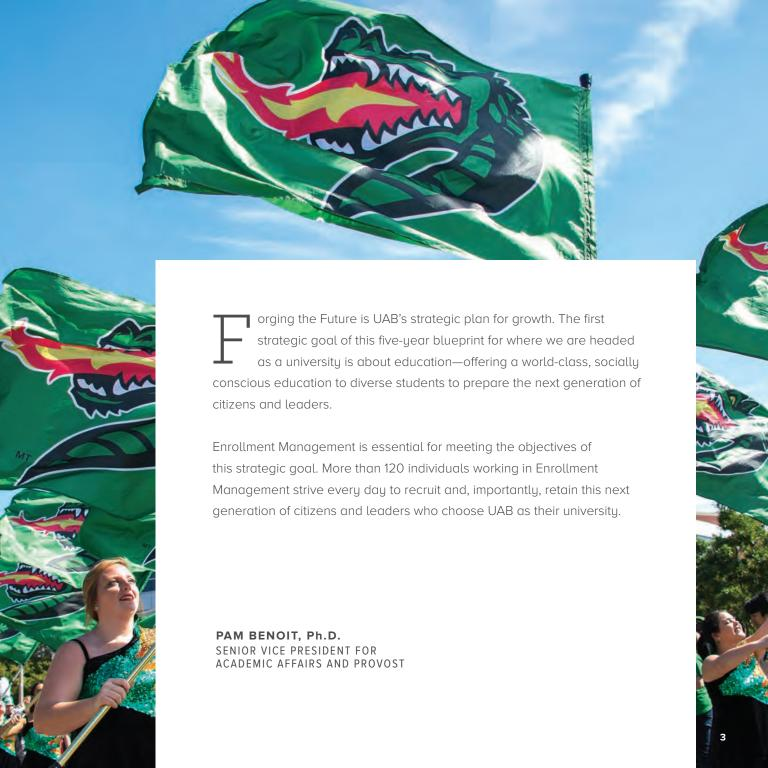
ENROLLMENT MANAGEMENT | ANNUAL REPORT 2018





A Word from the Provost











A Message from the Vice Provost



We are celebrating another year of record progress in our division and for the University of Alabama at Birmingham, thanks in large part to campus partners and alumni who have supported our efforts.

For the third consecutive year, UAB's total enrollment reached an all-time high with 21,923 students. Our student body grew by 1,021 students from last year's record of 20,902. Total enrollment has increased by 19.6 percent since fall 2015.

We also set a number of records with our freshman class this year in areas such as academic quality, number of honors students, and out-of-state enrollment. As a class, freshmen averaged a 25.2 ACT and a 3.73 high school GPA. The number of honors freshmen grew to 620 students, an 8 percent increase from last year, and those students averaged a 30.4 ACT and a 4.11 high school GPA. Out-of-state freshmen enrollment increased by 7.6 percent over the previous year.

Our historic growth this year is also due to improved student success outcomes at the undergraduate level. Combined efforts from faculty, staff, and academic advisors played a critical role in retaining approximately 450 additional undergraduate students from the 2017-2018 academic year. Undergraduate enrollment was up 702 students from 2017, representing a 5.34 percent increase.

We have also seen a sharp increase in five- and six-year graduation rates this year. The five-year graduation rate increased by 6 percent, and the six-year graduation rate increased by 5.6 percent.

All of our achievements this year have helped bring UAB closer to accomplishing long-term enrollment, retention, and graduation goals. The Enrollment Management division looks forward to building on these strengths over the next year with continued support from our campus partners and alumni.

Go Blazers!

BRADLEY BARNES, Ph.D. ENROLLMENT MANAGEMENT

Student Head Count

2018 FALL SEMESTER

7 19.6% 2015 2018

TOTAL ENROLLMENT





19,535



20,902




21,923





UAB reached record enrollment in fall 2018 with 21,923 students

FRESHMAN ENROLLMENT










Undergraduate Student Success and Retention



If I love that UAB students are serious about their studies. Working with these scholars and helping them reach their educational goals is tremendously rewarding.

TRACY LYONS, Ph.D., EXECUTIVE DIRECTOR UNDERGRADUATE STUDENT SUCCESS AND RETENTION

As a community of scholars, our goal is to see our students successfully earn a degree from UAB.

UAB made strides in retention with the 2017 launch of the offices of First Year Experience, Students in Transition, and Second Year Experience, which help freshmen and sophomores transition to a university experience. The Office of Undergraduate Student Success and Retention collaborates with different departments to find ways to keep students at UAB throughout the first year and beyond. Faculty, staff, and academic advisors encourage retention

by helping students get involved and become invested in UAB's campus community.

A Win for Students: New Initiatives

E2E In fall 2018, we introduced an appointment management tool that provides real-time access for scheduling advising meetings. Students can access advisor schedules anywhere, anytime, and on any device and book the time that works best for them.

Involvement Inventory Research indicates that when students actively participate in curricular and co-curricular events, they make friends, become oriented to campus quickly, get to know faculty and staff members, and make important gains in critical thinking, all of which leads to greater success in college. In collaboration with UAB's

Division of Student Affairs, we launched a new project to engage students throughout the summer and get them plugged into activities that interest them early in the semester.

We Are All Retention

Achieving student success outcomes requires the efforts of the entire university. In order to move the needle, we must continue to work together and keep student success at the forefront of our strategic enrollment decisions and growth strategy.

Overall Undergraduate Retention

The overall undergraduate retention rate increased this year with 470 additional undergraduate students retained.

Freshmen Retention by Cohort

470

Returning Undergraduate Students from fall 2017



58.36% Rate of Six-Year

Graduates

The highest ever rate of six-year graduation, which speaks to the deep commitment of faculty and staff to student success





Academic Quality



7,000

Undergraduate Students

Contributed to research in 2018

Michael Liptrot II is an honors student, psychology major, and member of the Early Medical School Acceptance Program. He created a personalized fellowship that combined clinical experience and research to study HIV and its related stigma.

2018 FIRST-TIME FRESHMEN

25.2

Mean ACT Score

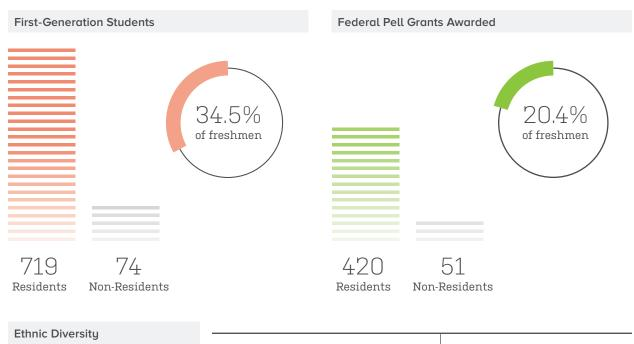
3.73

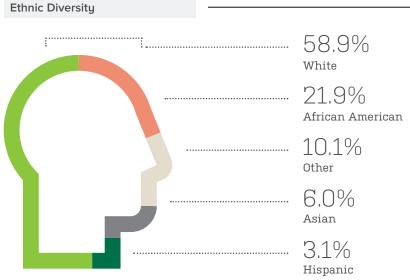
Mean High School GPA

28.7%

Entering with AP/IB Credit

FIRST-TIME FRESHMEN Student Diversity





UAB is consistently ranked as one of the most diverse campuses in the country.

Financial Aid and Scholarships



ff We continue to support our students with various types of merit and financial aid to ensure their success. **JJ**

TYLER PETERSON, EXECUTIVE DIRECTOR OF ADMISSIONS FINANCIAL AID AND SCHOLARSHIPS

52%
of freshmen
received needbased aid

72%
received a
scholarship



Total Aid Awarded	\$238,954,663.68
Institutional	\$42,768,584.39
State	\$1,320,363
Federal	\$194,865,716.29

Z

Z

ш

UAB'S CAMPUS IS HOME
TO MORE THAN 4,400
TREES, EARNING THE
ARBOR DAY FOUNDATION'S
TREE CAMPUS USA
DESIGNATION FOR FIVE

Recruitment

OUT-OF-STATE RECRUITERS 19 STATES VISITED

ADMISSIONS COUNSELOR COUNT

64 EVENTS

TRANSFER RECRUITERS

419 COLLEGE FAIRS

HIGH SCHOOL 374

IN-STATE RECRUITERS

JAB RANKS

31ST IN
FEDERAL
RESEARCH
FUNDING,
BASED ON
2018 FIGURES,
WHICH IS 15TH
AMONG PUBLIC
UNIVERSITIES.

TO U.S. NEWS & WORLD REPORT'S 2019 "AMERICA'S BEST GRADUATE SCHOOLS" LIST.

#

1

Enrollment Operations crm strategy, testing services, one stop student services, and shared services



ff We strive to exceed the expectations of our prospective and current students by being responsive, efficient, and informative. Service excellence is key. !!

CHENISE RYAN, EXECUTIVE DIRECTOR **ENROLLMENT OPERATIONS**

CRM Strategy

281,483

Prospective Students Reached

Testing Services

8,108

Examinees

New Math Test Implemented

One Stop Student Services



Created student-led call center



Shared Services

More than 6,800 requests processed utilizing a new ticketing system



18,238

High school transcripts received/reviewed


17,514

UAB transcripts issued

University Registrar

ff UAB continues to provide students with the necessary tools to enhance their academic and personal goals. **JJ**

CYNTHIA TERRY, UNIVERSITY REGISTRAR



•

8 New Degree Programs Implemented

▼

3 Department Changes Implemented

₩

11,887 Central Classrooms Scheduled 947

Academic appeals reviewed and processed

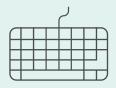
646

Residency applications reviewed and processed



3,564

Degrees Posted



7,393

Manual Registration Changes

Student-Athlete Services



ff UAB student-athletes are amazing and are leaving their mark globally in competition, in the classroom, and in the community. **J**

FERNANDEZ WEST, ASSOCIATE ATHLETIC DIRECTOR STUDENT-ATHLETE SERVICES

2017-2018 Academic Year

17 of 18 teams earned a 3.0

GPA or above in fall 2017;
16 of 18 teams earned 3.0

GPA or above in spring 2018

271 students (61%) earned a 3.0 GPA or higher, and 53 students (12%) earned a 4.0 GPA in fall 2017

113 student-athletes graduated (22 in fall 2017, 73 in spring 2018, and 18 in summer 2018) 84%

Graduation Success Rate

71 1% from 2016 to 2017



436 Students served

Consecutive semesters of 3.0 departmental GPA

3.13
Departmental
GPA in 2017

New Student Programs

L Student leaders are formed in unique and meaningful ways—inside and outside the classroom.

DEEDEE BARNES BRUNS, EXECUTIVE DIRECTOR
NEW STUDENT PROGRAMS



AUG 2017

CAMPUS VISIT CENTER NUMBERS

JUL 2018

6,519 Student Campus

Visitors



From 5,608 in 2016-2017



46 Trailblazers

Additional midday tours given on Mondays and Fridays

618 Daily Tours

Increase from 558 in 2016-2017

468 Special Interest Sessions Up from 232 in 2016-2017

311 VIP Visits

Increase from 244 in 2016-2017

Enrollment Management Senior Leadership Team

BRADLEY BARNES, Ph.D.

VICE PROVOST, ENROLLMENT MANAGEMENT

DEEDEE BARNES BRUNS

EXECUTIVE DIRECTOR, NEW STUDENT PROGRAMS

TRACY LYONS, Ph.D.

EXECUTIVE DIRECTOR, UNDERGRADUATE STUDENT SUCCESS AND RETENTION

TYLER PETERSON

EXECUTIVE DIRECTOR, ADMISSIONS, SCHOLARSHIPS, AND FINANCIAL AID

CHENISE RYAN

EXECUTIVE DIRECTOR, ENROLLMENT OPERATIONS

CYNTHIA TERRY

UNIVERSITY REGISTRAR

FERNANDEZ WEST

ASSOCIATE ATHLETIC DIRECTOR, STUDENT-ATHLETE SERVICES

ADDITIONAL APPRECIATION TO

CINDY BRIGHT

EXECUTIVE ASSISTANT TO THE VICE PROVOST

BRANDI RHEA ROBINSON

DIRECTOR OF COMMUNICATIONS



The University of Alabama at Birmingham

©2019 THE UNIVERSITY OF ALABAMA AT BIRMINGHAM